CRITERION - I CURRICULAR ASPECTS

1.4 - Feedback System

- Feedback process of the Institution may be classified as follows

A. Feedback collected, analyzed and action taken and feedback available on website

- B.Feedback collected, analyzed and action has been taken
- C.Feedback collected and analyzed
- D. Feedback collected
- E.Feedback not collected

• FEEDBCK ANALYSIS REPORT [2020-21]

Feedback Analysis Report

[Academic Year: 2020-21]

The feedback on curriculum was collected through online mode from all the stakeholders in the academic year 2020-21. Feedback forms are available on the college website and can be filled online using given web links.

- Feedback Type : Online
- Website address : <u>https://www.lvhcollege.com</u>
- Direct Link URL : <u>https://lvhcollege.com/feedback.html</u>
- Links for Stakeholders :

Form	Name of the Stakeholder	Link for Google Form
A	Feedback on Curriculum by Student	https://forms.gle/Yu4bwSDgGJsQ2BEp6
В	Feedback on Curriculum by Alumni	https://forms.gle/3ig6FtK2H3KjjGSP7
С	Feedback on Curriculum by Teacher	https://forms.gle/i4hGZq9QApSH7Q4Z9
D	Feedback on Curriculum by Employer	https://forms.gle/JJ5kBxwAPwF5PMkDA

Feedback Analysis:

Sr. No.	Feedback Category	Total numbers of response recorded	Average Opinions of Answer in Percentage
1	Students' Feedback	1715	82.88%
2	Alumni Feedback	113	90.93%
3	Teachers' Feedback	33	93.0 %
4	Employer Feedback	08	96.5%

Scale of Opinion of Stakeholders (Students, Alumni, Teachers and Employers)							
A	A B C D						
100-8 0	79-60	59-40	Less than 40				

Average Rating of All Stakeholders Feedback Response found to be 90.83% Scale of Opinion of All Stakeholders found to be at Rank A (100 - 80).

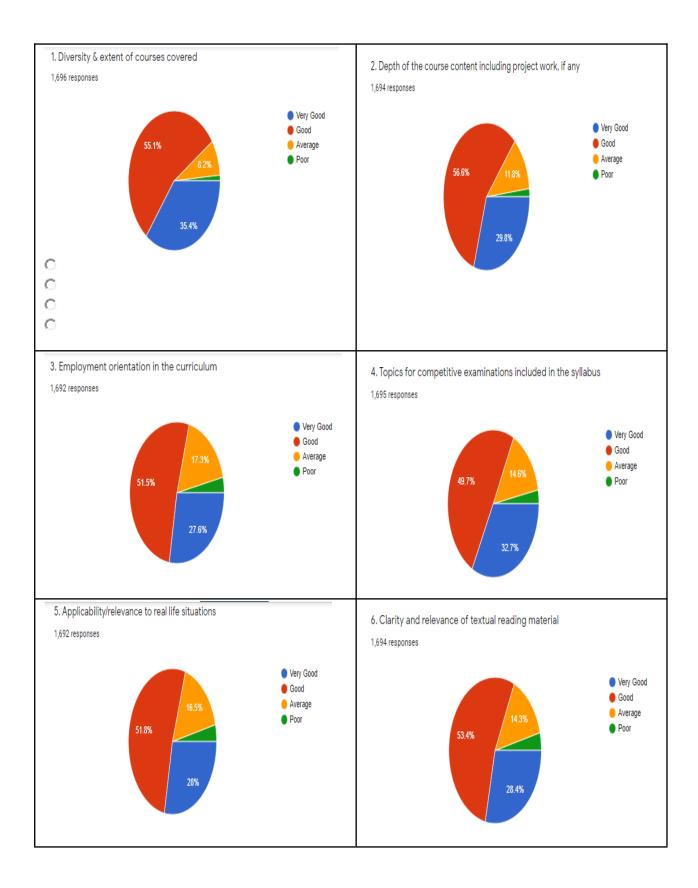
Analysis Report on Students' Feedback [Academic Year: 2020-21]

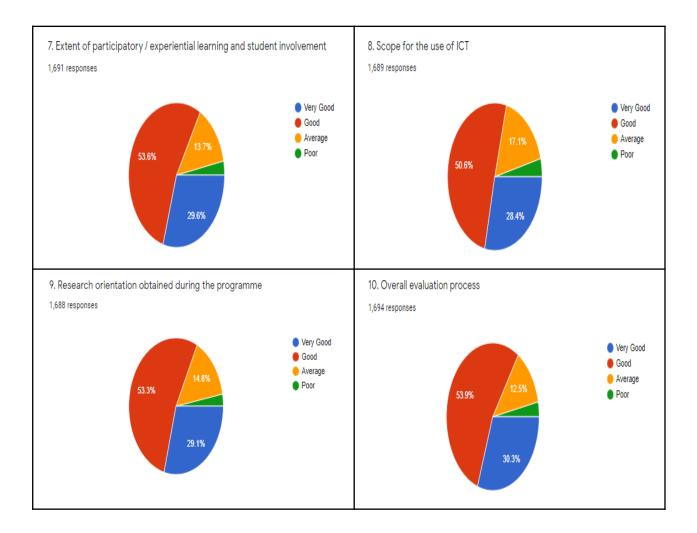
Feedback was collected from the students about the various aspects such as, curriculum, facilities available, quality of teaching by feedback committee under the guidance of IQAC. Total **1715** students responded through online process. Following are the findings of the feedback collected and analysis of the same.

Que	Suggestions by	Opinion o Percenta		nts in		Scale of Opinion	% of Opinion
No.	Stakeholders	Α	В	C	D	opinion	opinion
01	Diversity & extent of courses covered	Very Good 35.4%	Good 55.1%	Averag e 8.2%	Poor 1.3%	Very Good & Good	90.5
02	Depth of the course content including project work, if any	Very Good 29.8	Good 56.6	Averag e 11.8	Poor 1.8	Very Good & Good	86.4
03	Employment orientation in the curriculum	Very Good 27.6	Good 51.5	Averag e 17.3	Poor 3.5	Very Good & Good	79.1
04	Topics for competitive examinations included in the syllabus	Very Good 32.7	Good 49.7	Averag e 14.6	Poor 3.0	Very Good & Good	82.4
05	Applicability/relevance to real life situations	Very Good 28.0	Good 51.8	Averag e 16.5	Poor 3.7	Very Good & Good	79.8
06	Clarity and relevance of textual reading material	Very Good 28.4	Good 53.4	Averag e 14.3	Poor 3.9	Very Good & Good	81.8
07	Extent of participatory / experiential learning and student involvement	Very Good 29.6	Good 53.6	Averag e 13.7	Poor 3.1	Very Good & Good	83.2
08	Scope for the use of ICT	Very Good 28.4	Good 50.6	Averag e 17.1	Poor 4.0	Very Good & Good	79
09	Research orientation obtained during the programme	Very Good 29.1	Good 53.3	Averag e 14.8	Poor 2.8	Very Good & Good	82.4
10	Overall evaluation process	Very Good	Good	Averag e	Poor	Very Good &	84.2

		30.3	53.9	12.5	3.2	Good	
11	Suggestions for improvement	Recorded	đ				
					Average	e Rating =	82.88%

Graphical Representation of Students' Feedback: 2020-21





- o Average 82.88% students responded positively on Curriculum
- o Scale of opinion of Students' found to be at Rank A (100-80).

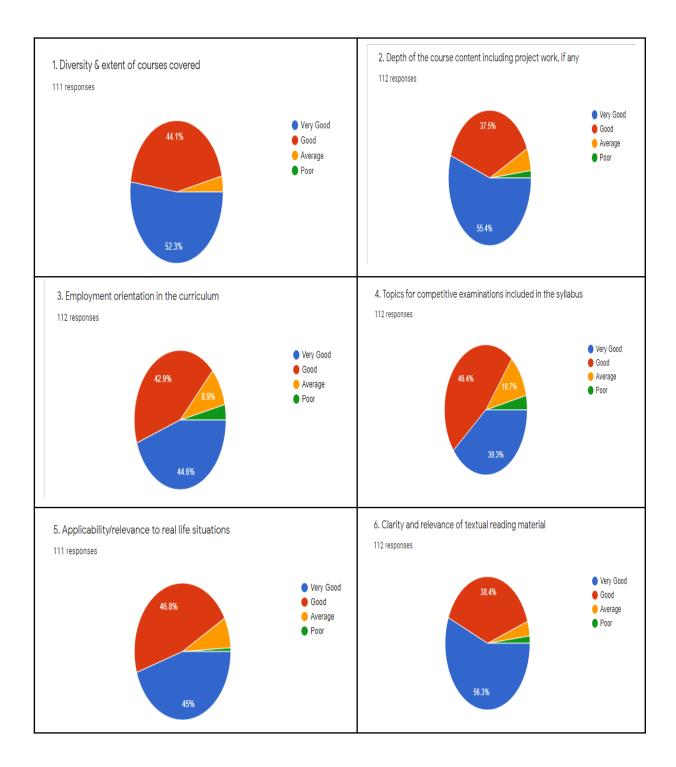
Analysis Report on Alumni Feedback [Academic Year: 2020-21]

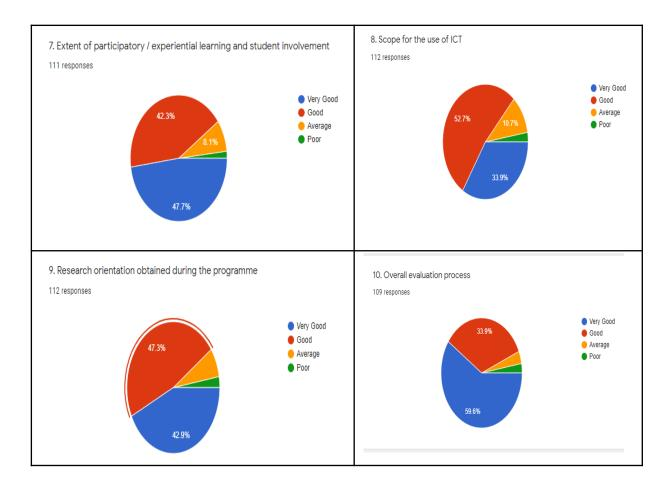
Feedback was collected from the alumni about the various aspects such as, curriculum, facilities available, quality of teaching by feedback committee under the guidance of IQAC. Total **113** alumni responded through online process. Following are the findings of the feedback collected and analysis of the same.

Que	Parameters	Opinion Percent	of Alum age	ni in		Scale of Opinion	% of Opinion
No.		Α	В	C	D		opinion
01	Diversity & extent of courses covered	Very Good 52.3	Goo d 44.1	Averag e 3.6	Poo r 00	Very Good & Good	96.4
02	Depth of the course content including project work, if any	Very Good 55.4	Goo d 37.5	Averag e 5.4	Poo r 1.8	Very Good & Good	92.9
03	Employment orientation in the curriculum	Very Good 44.6	Goo d 42.9	Averag e 8.9	Poo r 3.6	Very Good & Good	87.5
04	Topics for competitive examinations included in the syllabus	Very Good 39.3	Goo d 46.4	Averag e 10.7	Poo r 3.6	Very Good & Good	85.7
05	Applicability/relevance to real life situations	Very Good 45.0	Goo d 46.8	Averag e 7.2	Poo r 0.9	Very Good & Good	91.8
06	Clarity and relevance of textual reading material	Very Good 56.3	Goo d 38.4	Averag e 3.6	Poo r 1.8	Very Good & Good	94.7
07	Extent of participatory / experiential learning and student involvement	Very Good 47.7	Goo d 42.3	Averag e 8.1	Poo r 1.8	Very Good & Good	90.0
08	Scope for the use of ICT	Very Good 33.9	Goo d 52.7	Averag e 10.7	Poo r 2.7	Very Good & Good	86.6
09	Research orientation obtained during the programme	Very Good 42.9	Goo d 47.3	Averag e 7.1	Poo r 2.7	Very Good & Good	90.2
10	Overall evaluation process	Very Good	Goo d	Averag e	Poo r	Very Good &	93.5

		59.6	33.9	3.7	2.8	Good	
11	Suggestions if any	Recorde	ed			-	
				Α	verage	Rating =90	0.93 %

Graphical Representation of Analysis Report: 2020-21





- Average Rating of Alumni Feedback Response found to be at 90.93%
- Scale of opinion of Alumni found to be at Rank A (100-80).

Analysis Report on Teacher's Feedback

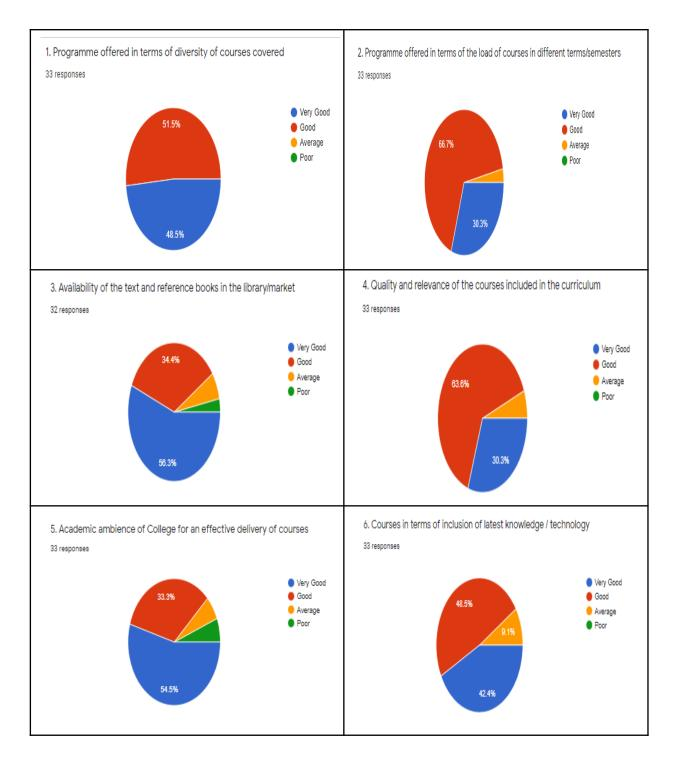
[Academic Year: 2020-21]

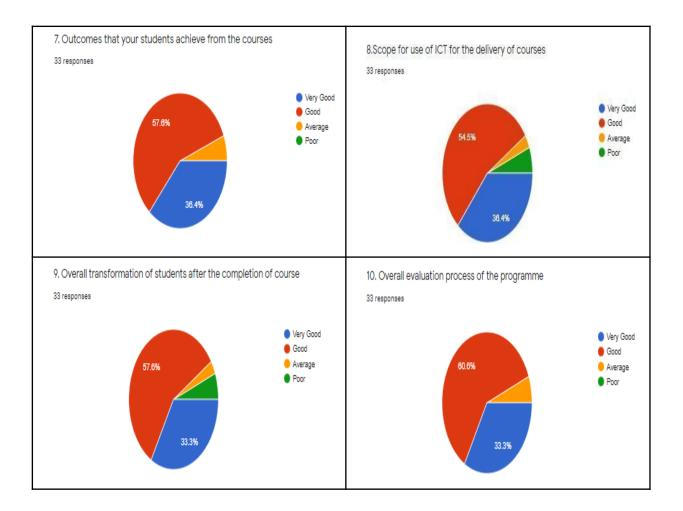
Feedback was collected from the teachers about the various aspects such as, curriculum, facilities available, quality of teaching by feedback committee under the guidance of IQAC. Total **33** teachers responded through online process. Following are the findings of the feedback collected and analysis of the same.

Qus	Nature of Question	Opinion Percent	s of Ansv age	wer in		Scale of	% of Opinio
No.		А	В	С	D	Opinio n	'n
01	Programme offered in terms of diversity of courses covered	Very Good 48.5	Good 51.5	Average 00	Poor 00	Very Good & Good	100
	Programme offered in	Very Good	Good	Average	Poor		
02	terms of the load of courses in different terms/semesters	30.3	66.7	3.0	00	Very Good & Good	97
	Availability of the text and	Very Good	Good	Average	Poor	Very	
03	reference books in the library/market	56.3	34.4	6.3	3.1	Good & Good	90.7
	Quality and relevance of	Very Good	Good	Average	Poor	Very	
04	the courses included in the curriculum	30.3	63.6	6.1	00	Good & Good	93.9
	Academic ambience of	Very Good	Good	Average	Poor	Very	
05	College for an effective delivery of courses	54.5	33.3	6.1	6.1	Good & Good	87.8
	Courses in terms of	Very Good	Good	Average	Poor	Very	
06	inclusion of latest knowledge / technology	42.4	48.5	9.1	00	Good & Good	90.9
	Outcomes that	Very Good	Good	Average	Poor	Very	
07	your students achieve from the courses	36.4	57.6	6.1	00	Good & Good	94
08	Scope for use of ICT for	Very Good	Good	Average	Poor	Very	90.9
00	the delivery of courses	36.4	54.5	3.0	6.1	Good & Good	90.9
	Overall transformation of	Very Good	Good	Average	Poor	Very	
09	students after the completion of course	33.3	57.6	3.0	6.1	Good & Good	90.9
10	Overall evaluation	Very Good	Good	Average	Poor	Very	93.9
	process	33.3	60.6	6.1	00	Good	90.9

		of the programme			& Good	
Γ	11	Suggestions if any	Recorded			
				Average	e Rating =	93.0%

Graphical Representation of Analysis Report: 2020-21





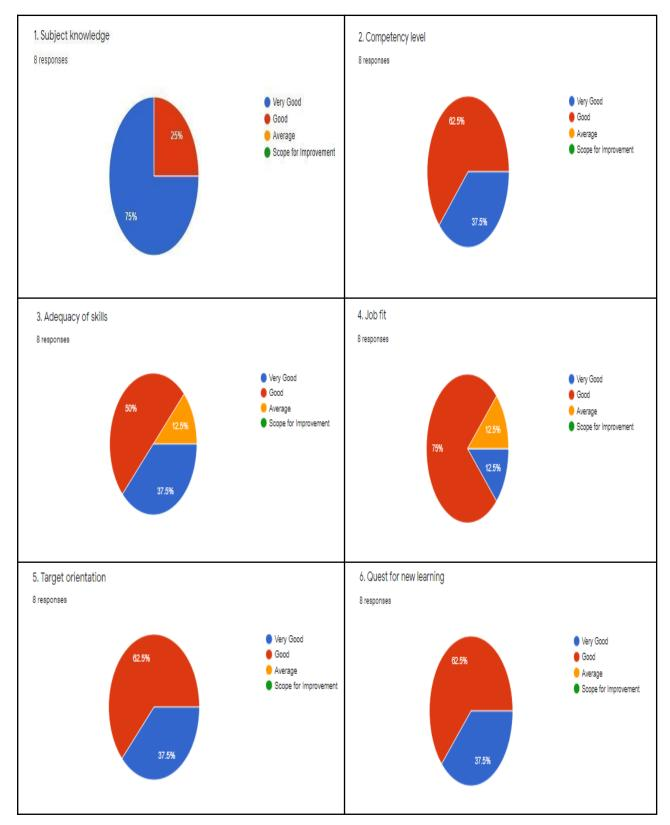
- Average Rating of Teacher Feedback Response found to be at 93.0%.
- Scale of opinion of Teachers found to be at Rank A (100-80).

Analysis Report on Employer's Feedback [Academic Year: 2020-21]

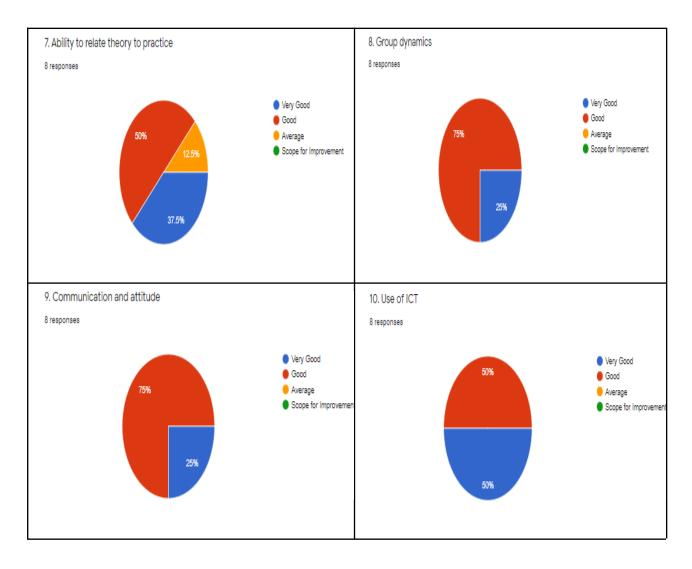
Feedback was taken by feedback committee and the IQAC from the employers about the various aspects like curriculum, facilities etc. We have received feedback from **08** employers through online process. Following are the findings of the feedback collected and analysis of the same.

Qus	Nature of Question	Opinions Percenta		ver in		Scale of Opinion	% of Opinion
No.		Α	В	С	D		opinion
01	Subject knowledge	Very Good 75.0	Goo d 25.0	Averag e 00	Poo r 00	Very Good & Good	100
02	Competency level	Very Good 37.5	Goo d 62.5	Averag e 00	Poo r 00	Very Good & Good	100
03	Adequacy of skills	Very Good 37.5	Goo d 50.0	Averag e 12.5	Poo r 00	Very Good & Good	87.5
04	Job fit	Very Good 12.5	Goo d 75.0	Averag e 12.5	Poo r 00	Very Good & Good	87.5
05	Target orientation	Very Good 37.5	Goo d 62.5	Averag e 00	Poo r 00	Very Good & Good	100
06	Quest for new learning	Very Good 37.5	Goo d 62.5	Averag e 00	Poo r 00	Very Good & Good	100
07	Ability to relate theory to practice	Very Good 37.5	Goo d 50.0	Averag e 12.5	Poo r 00	Very Good & Good	87.5
08	Group dynamics	Very Good 25.0	Goo d 75.0	Averag e 00	Poo r 00	Very Good & Good	100
09	Communication and attitude	Very Good 25.0	Goo d 75.0	Averag e 00	Poo r 00	Very Good & Good	100
10	Use of ICT	Very Good 50.0	Goo d 50.0	Averag e 00	Poo r 00	Very Good & Good	100

11	Suggestions if any	Recorded
		Average Rating = 96.25 %



Graphical Representation of Analysis Report: 2020-21



Average Rating of Employers Feedback Response found to be at 96.25%

Scale of opinion of Employers found to be at Rank A (100-80).

Feedback Committee- 2020-21:

Sr. No.	Committee Members	Designation
1.	Dr. S. J. Patil	Chairman
2.	Dr. N. N. Gadhe	Member
3.	Dr. K. T. Khairnar	Member

